



BALANCE

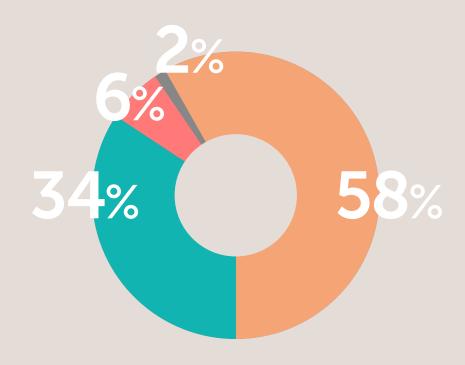
Balance Sheets in Euros	2021	2020
ASSETS		
Net fixed assets	18.580	27.649
Advanced payments and deposits to suppliers	0	0
Users and accounts receivables	3.823.898	2.179.292
Receivables from members and others	3.965	286
Investment securitues	61.555	61.555
Treasury instruments	1.473.342	1.223.828
Prepaid expenses	0	3.926
Total assets	5.381.340	3.496.536
LIABILITIES		
Retained earnings	287.970	310.052
Fiscal year result (surplus or deficit)	252.959	-22.081
Creditos (grants)	2.018.946	1.446.891
Total net assets	2.559.875	1.734.862
Loans and liabilities from credit instributions	22.621	548
Supplier accounts and receivables	34.932	68.287
Fiscal and social liabiliities	60.807	41.984
Other liabilities	2.703.104	1.650.855
Deferred income	0	0
Total liabilities	2.821.464	1.761.674
Total net assets and liabilities	5.381.339	3.496.536

Profit and Loss Account in Euros	2021	2020
INCOME		
Membership fees	467.495	489.236
Partnerships with members	802.752	371.825
Partnerships with others	82.357	21.290
Financial income	0	0
Other income	25.523	0
Total income	1.378.127	882.351
EXPENSES		
Services	476.505	500.360
Statutory meetings and affairs	180.009	82.271
Corporate activities	283.289	194.544
Administration*	185.364	127.258
Total expenses	1.125.168	904.432
BALANCE	252.959	-22.081

^{*}HR costs have been applied directly to the budget lines

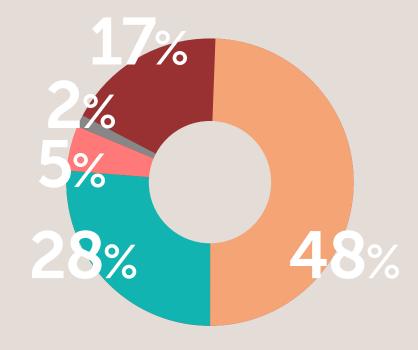


WHERE THE FUNDS ARE FROM



Membership fees	34%
Partnerships with members	58%
Partneships with others	6%
Other	2%

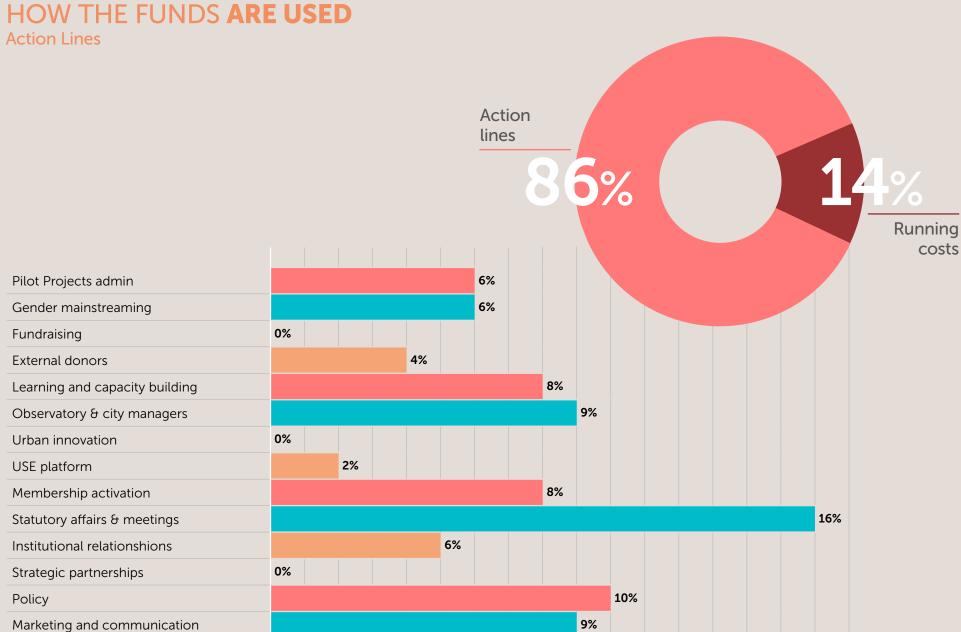
Including in-kind from members



Membership fees	28%
In-kind from members	17%
Partnerships with members	48%
Partneships with others	5%
Other	2%

Secretariat General expenses





16%

Ajuntament de Barcelona **#MetroGovernance Secretariat General**